

Since January 2020 Elsevier has created a COVID-19 resource centre with free information in English and Mandarin on the novel coronavirus COVID-19. The COVID-19 resource centre is hosted on Elsevier Connect, the company's public news and information website.

Elsevier hereby grants permission to make all its COVID-19-related research that is available on the COVID-19 resource centre - including this research content - immediately available in PubMed Central and other publicly funded repositories, such as the WHO COVID database with rights for unrestricted research re-use and analyses in any form or by any means with acknowledgement of the original source. These permissions are granted for free by Elsevier for as long as the COVID-19 resource centre remains active.

OBSTETRICS

Modest reduction in adverse birth outcomes following the COVID-19 lockdown



Ellen C. Caniglia, ScD; Lerato E. Magosi, DPhil; Rebecca Zash, MD; Modiegi Diseko, BPH; Gloria Mayondi, BSc; Judith Mabuta, DHRM; Kathleen Powis, MD, MPH, MBA; Scott Dryden-Peterson, MD; Mosepele Mosepele, MD; Rebecca Luckett, MD; Joseph Makhema, MB; Mompati Mmalane, MD; Shahin Lockman, MD, MSc; Roger Shapiro, MD, MPH

BACKGROUND: Widespread lockdowns imposed during the coronavirus disease 2019 crisis may impact birth outcomes.

OBJECTIVE: This study aimed to evaluate the association between the COVID-19 lockdown and the risk of adverse birth outcomes in Botswana. **STUDY DESIGN:** In response to the coronavirus disease 2019 crisis, Botswana enforced a lockdown that restricted movement within the country. We used data from an ongoing nationwide birth outcomes surveillance study to evaluate adverse outcomes (stillbirth, preterm birth, small-for-gestational-age fetuses, and neonatal death) and severe adverse outcomes (stillbirth, very preterm birth, very-small-forgestational-age fetuses, and neonatal death) recorded prelockdown (January 1, 2020—April 2, 2020), during lockdown (April 3, 2020—May 7, 2020), and postlockdown (May 8, 2020-July 20, 2020). Using difference-in-differences analyses, we compared the net change in each outcome from the prelockdown to lockdown periods in 2020 relative to the same 2 periods in 2017—2019 with the net change in each outcome from the prelockdown to postlockdown periods in 2020 relative to the same 2 periods in 2017-2019.

RESULTS: In this study, 68,448 women delivered a singleton infant in 2017-2020 between January 1 and July 20 and were included in our analysis (mean [interquartile range] age of mothers, 26 [22-32] years). Across the included calendar years and periods, the risk of any adverse outcome ranged from 27.92% to 31.70%, and the risk of any severe

adverse outcome ranged from 8.40% to 11.38%. The lockdown period was associated with a 0.81 percentage point reduction (95% confidence interval, -2.95% to 1.30%) in the risk of any adverse outcome (3% relative reduction) and a 0.02 percentage point reduction (95% confidence interval, -0.79% to 0.75%) in the risk of any severe adverse outcome (0% relative reduction). The postlockdown period was associated with a 1.72 percentage point reduction (95% confidence, -3.42% to 0.02%) in the risk of any adverse outcome (5% relative reduction) and a 1.62 percentage point reduction (95% confidence interval, -2.69% to -0.55%) in the risk of any severe adverse outcome (14% relative reduction). Reductions in adverse outcomes were largest among women with human immunodeficiency virus and among women delivering at urban delivery sites, driven primarily by reductions in preterm birth and small-for-gestational-age fetuses.

CONCLUSION: Adverse birth outcomes decreased from the prelockdown to postlockdown periods in 2020, relative to the change during the same periods in 2017-2019. Our findings may provide insights into associations between mobility and birth outcomes in Botswana and other low- and middle-income countries.

Key words: human immunodeficiency virus, mobility, neonatal death, pregnancy outcomes, preterm birth, small-for-gestational-age fetuses, stillbirth

Introduction

Widespread lockdowns imposed during the coronavirus disease 2019 (COVID-19) crisis may have affected birth outcomes worldwide, but the magnitude and direction of these effects remain uncertain. A hospital in Ireland reported a 73% decrease in the incidence of very low birthweight infants from January 2020 to April 2020 compared with the same period in the previous 2

Cite this article as: Caniglia EC, Magosi LE, Zash R, et al. Modest reduction in adverse birth outcomes following the coronavirus disease 2019 lockdown. Am J Obstet Gynecol 2021;224:615.e1-12.

0002-9378/\$36.00 © 2020 Elsevier Inc. All rights reserved. https://doi.org/10.1016/j.ajog.2020.12.1198

Click Video under article title in Contents at ajog.org decades, a study in Denmark found a 90% decrease in the incidence of extremely preterm birth during the lockdown period from March 12 to April 14 compared with the same period during the previous 5 years,² and a study in the Netherlands found reductions in the incidence of preterm birth across various time windows surrounding the implementation of COVID-19 mitigation measures (eg, an odds ratio of 0.77 comparing 2 months after and 2 months before March 9). In the United States, 1 hospital in Nashville estimated that there were 20% fewer infants in the neonatal intensive care unit in March than during that month in previous years.4 However, many hospitals around the world reported no difference in preterm births during the lockdown,4 and there is concern that lockdown restrictions could also lead to

increases in more severe outcomes, such as stillbirth and neonatal death. A study using data from a London hospital found a higher incidence of stillbirth during the COVID-19 pandemic than the period immediately before the pandemic, but there was no difference in preterm birth. A study in 9 hospitals across Nepal found a higher incidence of stillbirth, neonatal mortality, and preterm birth during the 9.5-week lockdown than in the 12.5 weeks before the lockdown.⁶ Finally, a study using data from 4 hospitals in western India found a higher incidence of stillbirth during the 10 weeks following the lockdown than in the 10 weeks before the lockdown.7 The mechanisms underlying all of these reported findings are speculative and in most cases need to be considered in the context of the additional unknown effect of severe

AJOG at a Glance

Why was this study conducted?

Widespread lockdowns imposed during the coronavirus disease 2019 (COVID-19) crisis may have affected birth outcomes worldwide.

Key findings

The postlockdown period in 2020 was associated with a 1.72 percentage point reduction (95% confidence interval [CI], -3.42% to -0.02) in the risk of any adverse outcome (stillbirth, preterm birth, small-for-gestational-age [SGA] fetuses, and neonatal death) and a 1.62 percentage point reduction (95% CI, -2.69 to -0.55) in the risk of any severe adverse outcome (stillbirth, very preterm birth, very SGA fetuses, and neonatal death). Reductions in adverse outcomes were largest among women with human immunodeficiency virus and among women delivering at urban sites, driven primarily by reductions in preterm birth and SGA fetuses.

What does this add to what is known?

Our data provide an evaluation from Sub-Saharan Africa of the impact of a COVID-19 lockdown on birth outcomes and suggest a modest reduction in preterm birth and SGA fetuses following the lockdown period.

acute respiratory syndrome coronavirus 2 (SARS-CoV-2) infection itself.⁸

To date, there has been no study on the impact of the COVID-19 lockdowns on adverse pregnancy outcomes in Sub-Saharan Africa, a region with one of the greatest burdens of adverse pregnancy outcomes and risk factors that are often distinct from those in high-income countries. Despite having only 3 reported SARS-CoV-2 cases at the time, Botswana announced a state of emergency because of COVID-19 on March 31, 2020, 10 and a nationwide lockdown started at midnight on April 2, 2020.^{11–13} After the initial 28-day period, the lockdown was extended until May 7, 2020. ¹⁴ Movement restrictions were gradually lifted between May 8, 2020, and May 22, 2020. 15-19 Although SARS-CoV-2 swept through South Africa, infecting 364,328 people as of July 20, 2020,²⁰ COVID-19 largely spared Botswana during the early phase of the pandemic; through July 20, 2020, there were 522 cases of SARS-CoV-2, and there was no confirmed case in pregnancy.²⁰ This provides a unique opportunity to isolate the impact of the lockdown from any direct impact of SARS-CoV-2.

The Tsepamo study has been conducting birth outcomes surveillance at delivery hospitals throughout Botswana

since August 2014 and includes data from more than 119,000 births. In this analysis, we used Tsepamo data to estimate the risk of adverse birth outcomes before (January 1, 2020—April 2, 2020), during (April 3, 2020—May 7, 2020), and after (May 8, 2020—July 20, 2020) the COVID-19 national lockdown and compared these risks with the same 3 periods in 2017—2019. We also examined whether the impact of the lockdown varied by HIV status, by urban or rural delivery hospital, and by other demographic factors.

Materials and Methods The Tsepamo study

The Tsepamo study is a birth outcomes surveillance study in Botswana.²¹ Data were abstracted from the maternity obstetrical record (a record of antenatal care) at the time of delivery from all women delivering at selected hospitals throughout the country. The Tsepamo study included 8 sites (approximately 45% of all births in Botswana) from August 2014 to July 2018 and 18 sites (approximately 72% of all births nationwide) from July 2018 to July 2020. The Tsepamo study captured data on >99% of all births that occurred at the included sites because almost all women bring their antenatal medical records ("maternity card") to delivery. 21,22 In

Botswana, approximately 95% of women deliver at a hospital.²³

Eligibility criteria and exposure groups

Women who delivered a singleton baby after at least 24 weeks' gestation in 2017-2020 between January 1 and July 20 were included in our analysis (in Botswana, pregnancies that end before 24 weeks' gestation are considered miscarriage and admitted to the general medical wards). We defined January 1, 2020 to April 2 as the period before the lockdown ("prelockdown"), April 3, 2020 to May 7 as the period during the lockdown ("lockdown"), and May 8, 2020 to July 20 as the period following the lockdown ("postlockdown"). We compared the lockdown year, 2020, with the previous 3 years, 2017–2019.

Outcomes

Shelter-in-place adherence

We defined the proportion of people remaining in 1 location over a 24-hour period as an indicator of shelter-inplace adherence. We calculated the average number of Facebook users with location services turned on that were present in the same 600×600-m grid location over a 24-hour period. Presence in the same location was defined as global positioning system pings in at least 3 different time blocks of the day. We created heatmaps to depict the 24-hour staying-put percentage by region of Botswana from February 28, 2020, to July 24, 2020.

Birth outcomes

The primary outcomes of interest were the combined endpoints of any adverse outcome and any severe adverse outcome. Any adverse outcome was composed of stillbirth, preterm birth, small-for-gestational-age (SGA) fetuses, or neonatal death. Any severe adverse was outcome composed of stillbirth, very preterm birth, very SGA fetuses, or neonatal death. Secondary endpoints were the individual outcomes. Stillbirth was defined as fetal death at ≥24 weeks' gestation (summed Apgar score of 0). Preterm birth was defined as a birth at less than 37 weeks' completed gestation

and very preterm was a birth at less than 32 weeks' completed gestation. Tertiary outcomes were birth at <34 weeks' completed gestation²⁷ and continuous gestational age at delivery. Gestational age was calculated at the time of delivery by the midwife using the estimated date of delivery determined during antenatal care, typically using reported last menstrual period. SGA fetuses were defined as fetuses less than the 10th percentile, and very SGA fetuses were defined as less than the 3rd percentile of birthweight by gestational age according to the International Fetal and Newborn Growth Consortium for the 21st Century norms.^{28,29} Neonatal deaths included deaths within 28 days of birth among infants who had never left the hospital.

Statistical analysis

We used a difference-in-differences analysis to assess the relationship between the lockdown and each outcome. That is we compared the change in each outcome from the prelockdown to lockdown periods in 2020 (the first difference) with the change in each outcome during the same 2 periods in 2017-2019 (the second difference). We also compared the change in each outcome from the prelockdown to postlockdown periods in 2020 with the change in each outcome during the same 2 periods in 2017-2019. We obtained 95% confidence intervals (CIs) using a linear probability model³⁰ with robust standard errors to account for clustering within delivery sites. 31,32 Relative risk reductions were calculated using the average baseline risk in the prelockdown period from 2017 to 2020.

We conducted separate analyses for the primary outcomes by maternal HIV status, delivery location (urban, delivery sites in Gaborone or Francistown; rural, all other delivery sites), parity (first child vs 1 or more children), and occupation (salaried vs nonsalaried). In post hoc analyses, we examined subgroups defined by multiple factors (eg, HIV status and delivery location).

In sensitivity analyses, we adjusted our estimates for individual-level demographic variables (HIV status, calendar year of delivery, age, occupation,

education, parity, gravity, marital status, delivery location, smoking status, and use of alcohol), and extended the lock-down period through May 21 to include the 2-week period when restrictions were gradually lifted.

Finally, we plotted the weekly risk of the primary outcomes over a 28-week period (January 3, 2020—July 16, 2020) compared with the same period (January 2 to July 16) in 2017—2019.

Institutional approval for this study was granted by the Health Research and Development Committee in Botswana and by the institutional review board of Harvard T. H. Chan School of Public Health in Boston, Massachusetts. Maternal consent was waived because data were collected anonymously and by means of medical record abstraction.

Results

Study population

A total of 68,448 women delivered a singleton infant in 2017-2020 between January 1 and July 20 and were included in our analysis. Table 1 shows the number of births during the prelockdown, lockdown, and postlockdown periods in 2020 and during the same calendar periods in 2017-2019. Comparing 2020 with the previous year, the number of births was similar during the lockdown period (3589 vs 3432) but slightly lower during the postlockdown period (7162 vs 7413). Demographic characteristics were similar across years and across periods, except the median number of antenatal visits decreased from 10 across all periods in 2017–2019 to 9 across all periods in 2020 (Table 1). The median maternal age was 26 years, 23% were living with HIV, 38% delivered at an urban delivery site, 62% had other children, and 33% had a salaried occupation. Of the 15,767 women with HIV, the proportion who self-reported discontinuing antiretrovirals during pregnancy was less than 0.6% across all years and did not differ in 2020, including during the lockdown period (data not shown). To our knowledge, no modification to antenatal care was put in place during the lockdown period, and telemedicine was not routinely available. A

food insecurity mitigation strategy was implemented in Botswana during the lockdown, with food baskets provided free of charge at locations throughout the country.

Shelter-in-place adherence

Figure 1 shows the 24-hour staying-put percentage from February 28, 2020, to July 24, 2020, by region in Botswana. Staying-put percentage increased from 10% to 40% to 50% when the nationwide lockdown was instituted on April 3, 2020, gradually decreased following the phased relaxation of extreme social distancing measures beginning on May 8, 2020, and was consistent with prelockdown levels by June 5, 2020. Changes in staying-put percentage over time were consistent across the country.

Birth outcomes

Table 2 shows the net change in the risk of each outcome from the prelockdown to lockdown periods in 2020 relative to the same 2 periods in 2017–2019, and the net change in the risk of each outcome from the prelockdown to postlockdown periods in 2020 relative to the same 2 periods in 2017-2019. The lockdown period was associated with a 0.81 perpoint reduction CI, -2.95% to 1.30%) in the risk of any adverse outcome (3% relative reduction) and a 0.02 percentage point reduction (95% CI, -0.79% to 0.75%) in the risk of any severe adverse outcome (0% relative reduction). The postlockdown period was associated with a 1.72 percentage point reduction (95% CI, -3.42%to -0.02%) in the risk of any adverse outcome (5% relative reduction) and a 1.62 percentage point reduction (95% CI, -2.69% to -0.55%) in the risk of any severe adverse outcome (14% relative reduction). The largest reduction associated with the lockdown period for an individual outcome was for preterm birth (-1.52)percentage points [95% CI, -3.14% to 0.10%] or 9% relative reduction), whereas the largest reduction associated with the postlockdown period for an individual outcome was for SGA fetuses (-1.07 percentage points [95%]CI, -2.26% to 0.12%] or 7% relative

TABLE 1
Characteristics of women giving birth in Botswana during the prelockdown (January 1 to April 2), lockdown (April 3 to May 7), and postlockdown (May 8 to July 20) periods in 2020 and during the same calendar periods in 2017–2019

Characteristics	Year	Prelockdown period (Jan. 1 to April 2)	Lockdown period (April 3 to May 7)	Postlockdown period (May 8 to July 20)
Number of births (percentage of births during Jan. 1 to July 20 period)	2017—2019 ^a	22,356 (46.5)	8316 (17.3)	17,396 (36.2)
	2017	6584 (46.6)	2537 (17.9)	5020 (35.5)
	2018	6341 (46.5)	2347 (17.2)	4963 (36.4)
	2019	9431 (46.5)	3432 (16.9)	7413 (36.6)
	2020	9629 (47.3)	3589 (17.6)	7162 (35.1)
Age	2017—2019	26 (22-32)	26 (22-32)	26 (22-32)
	2020	26 (22-32)	27 (22-33)	26 (22-32)
Nulliparity	2017—2019	8524 (38.3)	3215 (38.9)	6607 (38.1)
	2020	3478 (36.3)	1265 (35.4)	2588 (36.2)
Women living with HIV	2017—2019	5164 (23.1)	1941 (23.3)	4032 (23.2)
	2020	2190 (22.7)	785 (21.9)	1655 (23.1)
Delivery at urban delivery location ^b	2017—2019	9119 (40.8)	3380 (40.6)	7020 (40.4)
	2020	3146 (32.7)	1124 (31.3)	2284 (31.9)
Salaried occupation	2017—2019	7371 (33.0)	2795 (33.6)	5701 (32.8)
	2020	3188 (33.1)	1197 (33.4)	2289 (32.0)
Antenatal visits	2017—2019	10 (7—12)	10 (7—12)	10 (7—12)
	2020	9 (6—12)	9 (6—12)	9 (6—12)

Data are presented as number (percentage) or median (interquartile range).

reduction). There was no difference in neonatal death or stillbirth during the lockdown or postlockdown periods. Findings were similar when evaluating birth at less than 34 weeks' completed gestation and continuous gestational age at delivery (Supplemental Table).

The reduction in both primary outcomes during the lockdown period was larger among women with HIV and among women with salaried employment (Table 3). The reduction in both primary outcomes during the postlockdown period was larger among women with HIV, women delivering at urban delivery sites, and women who already had children. The largest reductions were observed during the postlockdown period among women with HIV (-3.86 percentage points [95% CI, -6.32% to -1.39%] or 10% relative reduction for any adverse outcome and -2.26 percentage points

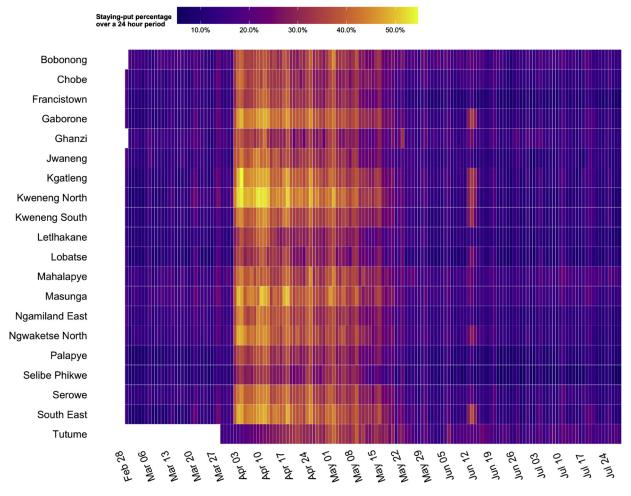
[95% CI, -4.14% to -0.38%] or 16%relative reduction for any severe adverse outcome) and among women delivering at urban delivery sites (-3.37 percentage)points [95% CI, -6.30% to -0.44%] or 10% relative reduction for any adverse outcome and -2.93 percentage points [95% CI, -5.01% to -0.85%] or 21% relative reduction for any severe adverse outcome). In a post hoc analysis, we calculated that for a woman with HIV delivering at an urban delivery site (9.3% of study population), there was a 6.31 percentage point reduction (95% CI, -14.21% to 1.59%) in the risk of having any adverse outcome (16% relative reduction) and a 2.17 percentage point reduction (95% CI, -7.88% to 3.55%) in the risk of having any severe adverse outcome (13% relative reduction) during the lockdown period. In this same subgroup, there was a 3.43 percentage point reduction (95% CI, -9.64% to 2.77%) in the risk of having any adverse outcome (9% relative reduction) and a 3.52 percentage point reduction (95% CI, -8.01% to 0.96%) in the risk of having any severe adverse outcome (22% relative reduction) during the postlockdown period.

Adjusting for individual-level demographic variables and extending the lockdown period by 2 weeks had no material impact on our estimates (data not shown).

Figure 2 shows the risks of any (panel A) and any severe (panel B) adverse outcomes from January to June in 2017–2019 and in 2020. Although some seasonal or calendar time variation may have been present in all years, when comparing 2020 with 2017–2019, the weekly risks were similar during the 13 weeks before the lockdown period and the 5 weeks

^a The number of births increased in 2019 because of the expansion of the birth outcomes surveillance study in July 2018; ^b Gaborone and Francistown. Caniglia et al. Coronavirus disease 2019 lockdown and adverse birth outcomes in Botswana. Am J Obstet Gynecol 2021.

FIGURE 1 Staying-put percentage by region in Botswana, February 28, 2020 to July 24, 2020



Data source: Facebook via COVID-19 Mobility Data Network. Author: Magosi, Lerato E. https://github.com/magosil86

Data are the average number of Facebook users with location services turned on that were present in the same 600 × 600-m grid location over a 24-hour period. Presence in the same location considered as global positioning system ping in at least 3 different time blocks of the day. Threshold: at least 300 unique users present. Baseline: average number of people staying put during the month of February 2020.

Caniglia et al. Coronavirus disease 2019 lockdown and adverse birth outcomes in Botswana. Am J Obstet Gynecol 2021.

during the lockdown period, but lower during the 10 weeks following the lockdown period.

Comment **Principal findings**

We utilized a large birth outcomes surveillance study in Botswana to estimate the changes in the risk of adverse birth outcomes following the COVID-19 national lockdown in 2020, compared to similar time periods in 2017-2019, to present a novel difference-in-differences analysis. During the lockdown period, the number of deliveries remained constant,

there was noticeable adherence to the shelter-in-place order (40%-50%), and no meaningful difference in adverse birth outcomes was observed. However, we found modest reductions in the risk of any adverse outcome and any severe adverse outcome from the prelockdown to postlockdown periods, relative to changes during the same 2 periods in 2017-2019. These reductions were mostly driven by reductions in preterm birth, very preterm birth, SGA fetuses, and very SGA fetuses, whereas there was little evidence for a change in neonatal death or stillbirth. We found evidence for

effect modification by HIV status and urban vs rural delivery site; the postlockdown period was associated with more than 3 percentage point reduction (approximately 10% relative reduction) in the risk of any adverse outcome and more than 2 percentage point reduction (16%–21% relative reduction) in the risk of any severe adverse outcome among women with HIV and among women delivering at urban sites.

Results

Our findings were consistent with some previous studies that found decreases in

Risk difference and difference in differences (95% CI) of each adverse birth outcome during the prelockdown (January 1 to April 2), lockdown (April 3 to May 7), and postlockdown (May 8 to July 20) periods in 2020 and in the same calendar periods in 2017—2019

and postiookdown (may o to	outy 20, portous in 2020 ut	ia in the same salendar	poriodo iii 2017 2010		
	Prelockdown period (Jan. 1 to April 2);	Lockdown period (April 3 to May 7);	Postlockdown period (May 8 to July 20);	Difference in differences (95%	6 CI)
Outcome	risk, n/N (%)	risk, n/N (%)	risk, n/N (%)	Lockdown vs prelockdown ^a	Postlockdown vs prelockdown ^b
Any adverse outcome					
2017—2019	6835/21,559 (31.70)	2399/8018 (29.92)	5040/16,827 (29.95)		
2020	2911/9273 (31.39)	987/3427 (28.80)	1925/6894 (27.92)		
Difference, 2020 vs 2017—2019	-0.31% (-1.44% to 0.82%)	-1.12% (-2.94% to 0.70%)	-2.03% (-3.29% to -0.76%)	-0.81% (-2.95% to 1.30%)	-1.72% (-3.42% to -0.02%)
Any severe adverse outcome					
2017—2019	2451/21,540 (11.38)	774/8015 (9.66)	1750/16,815 (10.41)		
2020	1019/9271 (10.99)	317/3427 (9.25)	579/6890 (8.40)		
Difference, 2020 vs 2017—2019	-0.39% (-1.15% to 0.38%)	-0.41% (-1.57% to 0.76%)	-2.00% ($-2.81%$ to $-1.20%$)	-0.02% (-0.79% to 0.75%)	-1.62% (-2.69% to -0.55%)
Stillbirth					
2017—2019	530/22,354 (2.37)	183/8316 (2.20)	380/17,396 (2.18)		
2020	226/9629 (2.35)	76/3589 (2.12)	145/7162 (2.02)		
Difference, 2020 vs 2017—2019	-0.02% ($-0.39%$ to $0.34%$)	-0.08%~(-0.65%~to~0.48%)	-0.16%~(-0.55%~to~0.23%)	-0.06% (-0.90% to 0.78%)	-0.14% (-0.67% to 0.39%)
Preterm birth					
2017—2019	3563/21,746 (16.38)	1316/8075 (16.30)	2624/16,916 (15.51)		
2020	1552/9332 (16.63)	518/3448 (15.02)	1031/6942 (14.85)		
Difference, 2020 vs 2017—2019	0.25% (-0.66% to 1.15%)	-1.27% (-2.71% to 0.17%)	-0.66% (-1.66% to 0.34%)	-1.52% (-3.14% to 0.10%)	-0.91% (-2.57% to 0.75%)
Very preterm birth					
2017—2019	833/21,746 (3.83)	270/8075 (3.34)	577/16,916 (3.41)		
2020	338/9332 (3.62)	99/3448 (2.87)	161/6942 (2.32)		
Difference, 2020 vs 2017—2019	-0.21% (-0.67% to 0.25%)	-0.47% ($-1.15%$ to 0.21%)	-1.09% ($-1.54%$ to $-0.64%$)	-0.26% ($-0.80%$ to 0.27%)	−0.88% (−1.46% to −0.31%)
SGA					
2017—2019	3560/21,517 (16.55)	1173/8001 (14.66)	2575/16,785 (15.34)		
2020	1464/9251 (15.83)	493/3421 (14.41)	932/6879 (13.55)		
Difference, 2020 vs 2017—2019	-0.72% (-1.61% to 0.17%)	-0.25% (-1.66% to 1.16%)	-1.79% (-2.77% to -0.82%)	0.47% (-1.35% to 2.29%)	-1.07% (-2.26% to 0.12%)
Very SGA					
2017—2019	1352/21,517 (6.28)	415/8001 (5.19)	940/16,785 (5.60)		
2020	584/9251 (6.31)	177/3421 (5.17)	321/6879 (4.67)		
Difference, 2020 vs 2017—2019	0.03% (-0.56% to 0.62%)	-0.01% (-0.90% to 0.87%)	-0.93% (-1.54% to -0.33%)	-0.04% (-1.03% to 0.94%)	-0.96% (-1.87% to -0.05%)
Caniglia et al. Coronavirus disease 2019 lock	down and adverse birth outcomes in Bots	wana. Am J Obstet Gynecol 2021.			(continued)

TABLE 2 Risk difference and difference in differences (95% CI) and postlockdown (May 8 to July 20) periods in 202		each adverse birth outcor ind in the same calendar	ne during the prelockdowr periods in 2017–2019 (co)	of each adverse birth outcome during the prelockdown (January 1 to April 2), lockdown (April 3 to May 7), 0 and in the same calendar periods in 2017—2019 (continued)	kdown (April 3 to May 7)
	Prelockdown period	Lockdown period	Postlockdown period	Difference in differences (95% CI)	CI)
Outcome	(Jan. 1 to April 2); risk, n/N (%)	(4prii 3 to iviay 7); risk, n/N (%)	(iway o to July 20); risk, n/N (%)	Lockdown vs prelockdown ^a	Lockdown vs prelockdown ^a Postlockdown vs prelockdown ^b
Neonatal death					
2017—2019	324/21,771 (1.49)	96/8119 (1.18)	212/16,991 (1.25)		
2020	104/9400 (1.11)	32/3511 (0.91)	76/7005 (1.08)		
Difference, 2020 vs 2017-2019	-0.38% (-0.65% to -0.12%)	-0.27% (-0.66% to 0.12%)	-0.16% (-0.46% to 0.13%)	0.11% (-0.54% to 0.76%)	0.22% (-0.16% to 0.60%)

G, confidence interval; SGA, small for gestational age.

Calculated as the difference between the change in each outcome from the prelockdown to lockdown periods in 2020 and the change in each outcome during the same 2 calendar periods in 2017—2019; ^b Calculated as the difference between the change in each outcome from the prelockdown to postlockdown periods in 2020 and the change in each outcome during the same 2 calendar periods in 2017—2019.

Coronavirus disease 2019 lockdown and adverse birth outcomes in Botswana. Am J Obstet Gynecol 2021 Caniglia et al. the risk of birth of low birthweight infants¹ and preterm birth^{2,3} following COVID-19 lockdowns, although the magnitude of our findings was smaller. Our results differ from studies in London, Nepal, and India that found an increased risk of stillbirth during the lockdown period.⁵⁻⁷ The differences between our findings and studies conducted in Western Europe and the United States could be explained by differences in risk factors for adverse birth outcomes between high-income and low- and middle-income countries. In addition, the previous studies compared the lockdown period with the period immediately before the lockdown or to the same period in previous years, even though adverse birth outcomes vary by season and by calendar year.33-35 For example, several studies conducted in Sub-Saharan Africa have found more favorable birth outcomes in the dry season than in the rainy season, 36-42 and previous work in Botswana found modest reductions in adverse birth outcomes over calendar time. 43 By using a difference-in-differences approach, we were able to adjust for both seasonal and calendar variation in adverse birth outcomes. An additional strength of our study was the inclusion of more than half of all births in Botswana across multiple delivery sites, ensuring a representative sample of births in the country. Videos 1 and 2 summarize the study and key findings.

Clinical implications

Several possible explanations have been proposed for the favorable impact of COVID-19 lockdown on preterm birth and birth of low birthweight infants, including reducing inflammation, decreasing the risk of influenza and other infections, decreasing physical labor, decreasing stress, and decreasing exposure to air pollution.^{1,2,4} In Botswana, we found that the shelter-inplace order successfully led to more people staying put, which could have reduced physical labor, exposure to infections and air pollution, and some sources of stress. The food insecurity mitigation strategy implemented in Botswana could have increased

TABLE 3

Difference in differences (95% CI) of the composite adverse birth outcomes during the prelockdown (Jan. 1 to April 2), lockdown (April 3 to May 7), and postlockdown (May 8 to July 20) periods in 2020 and in the same calendar periods in

lockdown (April 3 to May 7), and postlockdown (May 8 to July 20) periods in 2020 and in the same calendar periods in 2017—2019, by key subgroups

Prelockdown

Outcome and subgroup

Difference in differences (95% Cl)

Lockdown vs prelockdown as prelockdown.

	Prelockdown	Difference in differences (95% C	l)
Outcome and subgroup	period risk (%)	Lockdown vs prelockdown ^a	Postlockdown vs prelockdown
Any adverse outcome			
Overall	31.61	-0.81% (-2.95% to 1.30%)	-1.72% (-3.42% to-0.02%) ^c
Women with HIV	37.69	-3.51% (-9.40% to 2.38%)	-3.86% (-6.32% to -1.39%)
Women without HIV	29.58	0.09% (-1.91% to 2.10%)	-0.98% (-3.12% to 1.17%)
Urban delivery sites ^c	33.79	-0.60% (-4.33% to 3.13%)	-3.37% (-6.30% to -0.44%)
Rural delivery sites ^d	30.23	-0.88% (-3.74% to 1.98%)	-0.83% (-2.17% to 0.52%)
Nulliparous women	33.43	-1.39% (-4.21% to 1.43%)	-0.64% (-2.98% to 1.71%)
Parous women	30.39	-0.47% (-3.14% to 2.20%)	-2.30% (-4.48% to -0.12%)
Women with salaried employment	27.36	-2.41% (-5.99% to 1.17%)	-2.45% (-5.80% to 0.90%)
Women without salaried employment	33.73	-0.03% (-2.12% to 2.06%)	-1.40% (-3.61% to 0.80%)
Women with HIV delivering at urban site ^c	39.67	-6.31% (-14.21% to 1.59%)	-3.43% (-9.64% to 2.77%)
Any severe adverse outcome			
Overall	11.26	-0.02% (-0.79% to 0.75%)	-1.62% (-2.69% to -0.55%)
Women with HIV	13.78	-1.05% (-3.94% to 1.85%)	-2.26% (-4.14% to -0.38%)
Women without HIV	10.29	0.49% (-1.04% to 2.01%)	-1.33% (-2.37% to -0.28%)
Urban delivery sites ^c	14.08	-0.15% (-2.79% to 2.50%)	-2.93% (-5.01% to -0.85%)
Rural delivery sites ^d	9.48	0.02% (-0.69% to 0.74%)	-0.98% (-2.28% to 0.32%)
Nulliparous women	11.70	0.71% (-1.34% to 2.75%)	-0.96% (-3.26% to 1.35%)
Parous women	10.91	-0.33% (-1.57% to 0.91%)	-1.93% (-2.94% to -0.93%)
Women with salaried employment	10.17	-0.53% (-2.04% to 0.98%)	-1.48% (-2.73% to -0.22%)
Women without salaried employment	11.81	0.23% (-0.87% to 1.34%)	-1.69% (-3.11% to -0.27%)
Women with HIV delivering at urban site ^c	16.22	-2.17% (-7.88% to 3.55%)	-3.52% (-8.01% to 0.96%)
CI, confidence interval.			

CI, confidence interval

Caniglia et al. Coronavirus disease 2019 lockdown and adverse birth outcomes in Botswana. Am J Obstet Gynecol 2021.

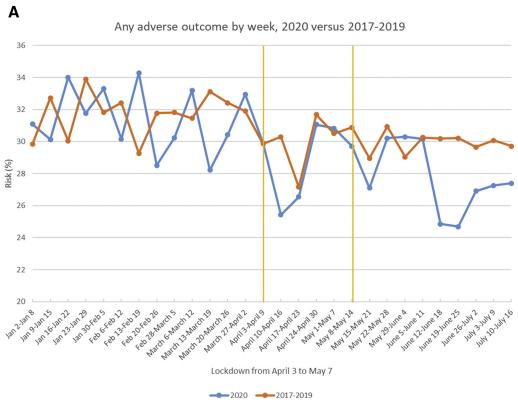
nutritional support during the lock-down, but its impact remains unknown. It is also possible that the lockdown led to a reduction in preterm iatrogenic delivery. In addition, we did not find any evidence that the shelter-in-place order negatively affected access to medications for the 23% of women living with HIV. We saw greater reductions in adverse outcomes among women delivering at urban delivery sites, women with HIV, and women with salaried employment, suggesting that the lockdown could have affected the daily lives of these women to

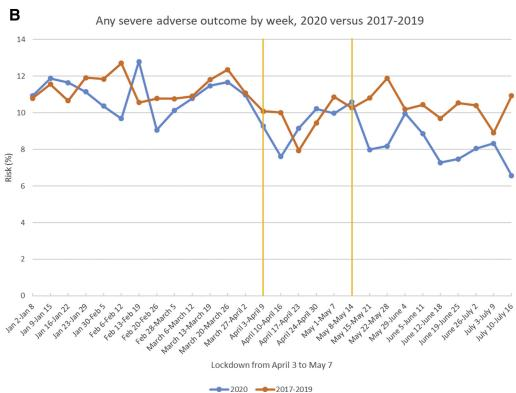
a larger extent. Although the greater reduction in adverse outcomes among women with HIV could be because of these women being more likely to deliver at urban deliver sites, it is also possible that sheltering in place directly affected adverse outcomes in this population, for example, through reducing inflammation. It is possible that stay-at-home orders had less of an impact on women in rural areas and women without salaried employment because these women may have continued physical labor, such as farming, during the lockdown period. It

is also possible that the stay-at-home order increased stress,⁴⁴ anxiety, and undernutrition (despite mitigation strategies), especially among those who were food insecure and economically disadvantaged. The reduction in adverse outcomes was greater (although modest) in the postlockdown period and negligible in the lockdown period. A plausible explanation for this finding is that the lockdown had a delayed effect on pregnancy outcomes, related to factors in the second trimester of pregnancy or early in the third trimester of pregnancy.

^a Calculated as the difference between the change in each outcome from the prelockdown to lockdown periods in 2020 and the change in each outcome during the same 2 calendar periods in 2017–2019; ^b Calculated as the difference between the change in each outcome from the prelockdown to postlockdown periods in 2020 and the change in each outcome during the same 2 calendar periods in 2017–2019; ^c Gaborone and Francistown; ^d All other delivery sites.

FIGURE 2 Weekly risk of any adverse and any severe adverse outcome





Weekly risk of any adverse outcome (A) and any severe adverse outcome (B) over a 28-week period (January 3, 2020—July 16, 2020) compared with the same period (January 2 to July 16) in 2017—2019. The yellow vertical lines show the lockdown period.

Caniglia et al. Coronavirus disease 2019 lockdown and adverse birth outcomes in Botswana. Am J Obstet Gynecol 2021.

Research implications

Further studies are needed to identify both the mechanism and the gestational window for potential benefits related to decreasing movement during pregnancy and factors associated with pregnancy outcomes during pandemics. Although our findings may not be generalizable to other settings with different distributions of risk factors for adverse birth outcomes (such as maternal nutrition, age, and HIV prevalence⁴⁵), they may also provide insight into potential interventions to reduce unknown causes of adverse outcomes.

Strengths and limitations

Difference-in-differences analyses rely on the assumption that the trend in adverse outcomes in 2017-2019 would be parallel to the trend in adverse outcomes in 2020 in the absence of the lockdown.46 Our finding that the weekly trend in adverse outcomes during the prelockdown period was similar in 2017-2019 compared with the same period in 2020 provides support that this "parallel trends" assumption may approximately hold. In addition, we found little variation in the demographic characteristics of women delivering throughout the study period. However, the parallel trends assumption would not be met if other changes occurred in Botswana at the same time as the lockdown that also affected adverse outcomes. Difference-in-differences analyses also require an assumption of "strict exogeneity" that the choice to impose a lockdown was not determined by the prelockdown risk of adverse outcomes. 46 Because the lockdown was imposed exclusively to stop the spread of COVID-19, this assumption is likely to hold.

Our study has important limitations. First, our analysis only captured women delivering at a hospital included in the surveillance study. If women were more likely to deliver at home or at a local hospital not included in the surveillance study following the lockdown, our results could be biased. We found that the proportion of births during the postlockdown period in 2020 was slightly lower than the proportion of births

during the same period in 2017-2019; however, it is unlikely that this approximately 1% decrease would explain our findings. Second, our analysis only captures births after at least 24 weeks' gestation. If the risk of miscarriage changed during the lockdown period, we would not be able to capture this. Third, we were not able to assess individuallevel mobility. Although staying-put percentage increased during the lockdown period, we were not able to evalthe relationship between individual-level mobility and adverse outcomes.

Conclusions

We found a 1.72 percentage point reduction (5% relative reduction) in any adverse outcome and a 1.62 percentage point reduction (14% relative reduction) in any severe adverse outcome from the prelockdown to postlockdown periods in 2020, relative to changes during the same 2 periods in 2017-2019. We found no meaningful difference in adverse birth outcomes from the prelockdown to lockdown periods. The greatest impact was on preterm birth and SGA fetuses and among women with HIV and those delivering in urban areas. Although these reductions were modest, they may provide insights into identifying potential interventions to reduce adverse birth outcomes in Botswana and in other lowmiddle-income countries throughout the world.

Acknowledgments

We would like to thank the coronavirus disease (COVID-19) mobility network and Facebook Data for Good for providing access to the aggregated anonymized mobility data and Caroline Buckee, Andrew Schroeder, Nishant Kishore, and Alex Pompe for helping us understand the data. We would also like to thank the Tsepamo study team, including our research assistants, Daphne Segobye, Tsaone Gaonakala, Cynthia Dube, Edith Moseki, Gosego Legase, Keemenao France, Mmapula Ofhentse, Naledi Kamanga, Onkabetse Mokgosi, Rosemary Moremi, Shally Morgan, Tshepang Motlotlegi, Patricia Mophutegi, Keba Rabasiako, Nametsang Thosa, Maipelo Kegakilwe, Masego Kgafela, Tshegofato Motladile, Tsholofelo Tsokunyane, Kealeboga Mmokele, Obakeng Makalane, Thuto Rabana, Seele Mafokate, Annah Bojang, Tlhabologo Baitsemi, Priscilla Mashona, and Bathoba Mabiletsa; the maternity staff and administrators at the 18 participating hospitals; the members of the Botswana Ministry of Health and Wellness, in particular, the Department of HIV/AIDS Prevention and Care and the Department of Maternal and Child Health; and Rohan Hazra and Nahida Chakhtoura of the Eunice Kennedy Shriver National Institute of Child Health and Human Development (NICHD) for their support. This study would not have been possible without the support of the leadership of the Botswana-Harvard AIDS Institute Partnership, including Ria Madison, Bernadette Kgake, Tryphinah Majutah-Lungah, and Erik van Widenfeld. We also acknowledge the funding and support from the NICHD and National Institute of Allergy and Infectious Diseases.

References

- 1. Philip RK, Purtill H, Reidy E, et al. Reduction in preterm births during the COVID-19 lockdown in Ireland: a natural experiment allowing analysis of data from the prior two decades. 2020. Available at: https://www.medrxiv.org/content/10.1101/2020.06.03.20121442v1. Accessed August 1, 2020.
- 2. Hedermann G, Hedley PL, Baekvad-Hansen M, et al. Changes in premature birth rates during the Danish nationwide COVID-19 lockdown: a nationwide register-based prevalence proportion study. 2020. Available at: https://www.medrxiv.org/content/10.1101/2020.05.22.20109793v1. Accessed August 1, 2020.
- **3.** Been JV, Burgos Ochoa L, Bertens LCM, Schoenmakers S, Steegers EAP, Reiss IKM. Impact of COVID-19 mitigation measures on the incidence of preterm birth: a national quasi-experimental study. Lancet Public Health 2020;5:e604–11.
- **4.** The New York Times. During coronavirus lockdowns, some doctors wondered: where are the preemies?. 2020. Available at: https://www.healthleadersmedia.com/clinical-care/during-coronavirus-lockdowns-some-doctors-wondered-where-are-preemies. Accessed August 1, 2020.
- **5.** Khalil A, von Dadelszen P, Draycott T, Ugwumadu A, O'Brien P, Magee L. Change in the incidence of stillbirth and preterm delivery during the COVID-19 pandemic. JAMA 2020;324:705–6.
- **6.** Kc A, Gurung R, Kinney MV, et al. Effect of the COVID-19 pandemic response on intrapartum care, stillbirth, and neonatal mortality outcomes in Nepal: a prospective observational study. Lancet Glob Health 2020;8:e1273–81.
- **7.** Kumari V, Mehta K, Choudhary R. COVID-19 outbreak and decreased hospitalisation of pregnant women in labour. Lancet Glob Health 2020;8:e1116–7.
- **8.** Khalil A, Kalafat E, Benlioglu C, et al. SARS-CoV-2 infection in pregnancy: a systematic review and meta-analysis of clinical features and pregnancy outcomes. EClinicalMedicine 2020;25:100446.
- **9.** APO Group. Coronavirus—Botswana: COVID-19 cases statistics in Botswana as of March 28, 2020. 2020. Available at: https://www.

- africanews.com/2020/03/28/coronavirusbotswana-coronavirus-covid-19-cases-statisticsin-botswana-as-of-28-march-2020//. Accessed August 1, 2020.
- 10. Republic of Botswana [NEOC Bulletin] -Issue 1. Presidential (COVID-19) Task Force Bulletin 2020. Available at: https://www.bocra. org.bw/covid19-information. Accessed August
- 11. Republic of Botswana [NEOC Bulletin] -Issue 2. Presidential (COVID-19) Task Force Bulletin 2020. Available at: https://www.bocra. org.bw/covid19-information. Accessed August 1. 2020.
- 12. Republic of Botswana. Government Gazette Extraordinary April 2, 2020. Gaborone; 2020. Available at: https://www.bocra.org.bw/covid19information. Accessed August 1, 2020.
- 13. Republic of Botswana. Government Gazette Extraodinary March 31, 2020. Gaborone; 2020. Available at: https://www.bocra.org.bw/covid19information. Accessed August 1, 2020.
- 14. Republic of Botswana [NEOC Bulletin] -Issue 21. Presidential (COVID-19) Task Force 2020. Available at: https://www.bocra.org.bw/ covid19-information. Accessed August 1, 2020.
- 15. Republic of Botswana [NEOC Bulletin] -Issue 36. Presidential (COVID-19) Task Force 2020. Available at: https://www.bocra.org.bw/ covid19-information. Accessed August 1, 2020.
- 16. Republic of Botswana. NEOC-return to work guidelines 5 May 2020; 2020. Available at: https://www.bocra.org.bw/covid19-information. Accessed August 1, 2020.
- 17. Republic of Botswana [NEOC Bulletin] -Issue 28. Presidential (COVID-19) Task Force 2020. Available at: https://www.bocra.org.bw/ covid19-information. Accessed August 1, 2020.
- 18. Botswana Ministry of Health. NEOC Bulletin - Issue 31. Presidential (COVID-19) Task Force 2020. Available at: https://www.bocra.org.bw/ covid19-information. Accessed August 1, 2020.
- 19. Republic of Botswana [NEOC Bulletin] -Issue 27. Presidential (COVID-19) Task Force 2020. Available at: https://www.bocra.org.bw/ covid19-information. Accessed August 1, 2020.
- 20. Republic of Botswana [NEOC Bulletin] Issue 79. Presidential (COVID-19) Task Force 2020. Available at: https://www.bocra.org.bw/covid19information. Accessed August 1, 2020.
- 21. Zash R, Jacobson DL, Diseko M, et al. Comparative safety of antiretroviral treatment regimens in pregnancy. JAMA Pediatr 2017;171:e172222.
- 22. Zash R, Holmes L, Diseko M, et al. Neuraltube defects and antiretroviral treatment regimens in Botswana. N Engl J Med 2019;381: 827-40.
- 23. World Health Organization. Botswana: WHO statistical profile. 2015. Available at: http://

- www.who.int/gho/countries/bwa.pdf?ua=1 &ua=1. Accessed October 21, 2019.
- 24. COVID-19 Mobility Data Network. 2020. Available at: https://www.covid19mobility.org/. Accessed August 25, 2020.
- 25. Facebook Data for Good. 2020. Available at: https://dataforgood.fb.com/. Accessed August
- 26. Buckee CO, Balsari S, Chan J, et al. Aggregated mobility data could help fight COVID-19. Science 2020;368:145-6.
- 27. Williams JE, Pugh Y. The late preterm: a population at risk. Crit Care Nurs Clin North Am 2018:30:431-43.
- 28. Villar J, Cheikh Ismail L, Victora CG, et al. International standards for newborn weight, length, and head circumference by gestational age and sex: the newborn cross-sectional study of the INTERGROWTH-21st project. Lancet 2014;384:857-68.
- 29. Villar J, Giuliani F, Fenton TR, et al. INTER-GROWTH-21st very preterm size at birth reference charts. Lancet 2016;387:844-5.
- 30. Spiegelman D, Hertzmark E. Easy SAS calculations for risk or prevalence ratios and differences. Am J Epidemiol 2005;162: 199-200
- **31.** Castillo-Carniglia Α, Kaufman JS. Pizarro E, Marín JD, Wintemute G, Cerdá M. School collective occupation movements and substance use among adolescents: a schoollevel panel design. Drug Alcohol Depend 2017;176:21-7.
- 32. Allison PD. Logistic regression using SAS: theory and application, Second edition. Cary, NC: SAS Institute: 2012.
- 33. Bodnar LM, Simhan HN. The prevalence of preterm birth and season of conception. Paediatr Perinat Epidemiol 2008;22:538-45.
- 34. Rahman A, Rahman M, Pervin J, et al. Time trends and sociodemographic determinants of preterm births in pregnancy cohorts in MATLAB, Bangladesh, 1990-2014, BMJ Glob Health 2019;4:e001462.
- 35. World Health Organization. Preterm birth. 2018. Available at: https://www.who.int/ news-room/fact-sheets/detail/preterm-birth. Accessed July 31, 2020.
- **36.** Friis H, Gomo E, Nyazema N, et al. Maternal body composition, HIV infection and other predictors of gestation length and birth size in Zimbabwe. Br J Nutr 2004;92:833-40.
- 37. Chodick G, Flash S, Deoitch Y, Shalev V. Seasonality in birth weight: review of global patterns and potential causes. Hum Biol 2009;81:463-77.
- 38. Fallis G, Hilditch J. A comparison of seasonal variation in birthweights between rural Zaire and Ontario. Can J Public Health 1989;80:205-8.

- 39. Ceesay SM, Prentice AM, Cole TJ, et al. Effects on birth weight and perinatal mortality of maternal dietary supplements in rural Gambia: 5 year randomised controlled trial. BMJ 1997;315: 786-90
- 40. Kinabo J. Seasonal variation of birth weight distribution in Morogoro, Tanzania. East Afr Med J 1993;70:752-5.
- 41. Prentice AM, Cole TJ, Foord FA, Lamb WH, Whitehead RG. Increased birthweight after prenatal dietary supplementation of rural African women. Am J Clin Nutr 1987;46:912-25.
- 42. Rayco-Solon P, Fulford AJ, Prentice AM. Differential effects of seasonality on preterm birth and intrauterine growth restriction in rural Africans. Am J Clin Nutr 2005;81:134-9.
- 43. Caniglia EC, Zash R, Jacobson DL, et al. Emulating a target trial of antiretroviral therapy regimens started before conception and risk of adverse birth outcomes. AIDS 2018;32: 113-20.
- 44. Cousins S. COVID-19 has "devastating" effect on women and girls. Lancet 2020;396: 301-2.
- 45. Christian P, Smith ER, Zaidi A. Addressing inequities in the global burden of maternal undernutrition: the role of targeting. BMJ Glob Health 2020:5:e002186.
- 46. Wing C, Simon K, Bello-Gomez RA. Designing difference in difference studies: best practices for public health policy research. Annu Rev Public Health 2018;39:453-69.

Author and article information

From the Department of Population Health, New York University Grossman School of Medicine, New York, NY (Dr Caniglia); Harvard T.H. Chan School of Public Health, Boston, MA (Drs Caniglia, Magosi, Powis, Dryden-Peterson, Lockman, and Shapiro); Botswana-Harvard AIDS Institute Partnership, Gaborone, Botswana (Dr Zash, Mss Diseko, Mayondi, and Mabuta, Drs Powis, Dryden-Peterson, Makhema, Mmalane, Lockman, and Shapiro); Beth Israel Deaconess Medical Center, Boston, MA (Drs Zash and Luckett); Massachusetts General Hospital, Boston, MA (Dr Powis); University of Botswana, Gaborone, Botswana (Drs Mosepele and Luckett); and Brigham and Women's Hospital, Boston, MA (Drs Dryden-Peterson and Lockman).

Received Sept. 16, 2020; revised Dec. 11, 2020; accepted Dec. 14, 2020.

The authors report no conflict of interest.

This work was funded by the National Institutes of Health (NIH)/the Eunice Kennedy Shriver National Institute of Child Health and Human Development (R01 HD080471, K23 HD088230-01A1, and K01 HD100222-01A1) and NIH/the National Institute of Allergy and Infectious Diseases (K24Al131924).

Corresponding author: Ellen C. Caniglia, ScD. ellen. caniglia@nyulangone.org

21000

SUPPLEMENTAL TABLE

Mean difference, risk difference, and difference in differences (95% CI) of gestational age at delivery and birth at <34 weeks' gestation during the prelockdown (January 1 to April 2), lockdown (April 3 to May 7), and postlockdown (May 8 to July 20) periods in 2020 and in the same calendar periods in 2017—2019

				Difference in differences	(95% CI)
Outcome	Prelockdown period (Jan. 1 to April 2)	Lockdown period (April 3 to May 7)	Postlockdown period (May 8 to July 20)	Lockdown vs prelockdown ^a	Postlockdown vs prelockdown ^b
Gestational age at delivery	Mean (wk)	Mean (wk)	Mean (wk)		
2017—2019	38.33	38.36	38.38	_	_
2020	38.32	38.43	38.49	_	_
Difference, 2020 vs 2017–2019	-0.02 (-0.09 to 0.05)	0.08 (-0.03 to 0.19)	0.10 (0.03-0.18)	0.10 (0.01-0.19) weel	os 0.12 (0.00—0.25) weeks
Birth at <34 wk	Risk, n/N (%)	Risk, n/N (%)	Risk, n/N (%)		
2017—2019	1350/21,746 (6.21)	472/8,075 (5.85)	941/16,916 (5.56)	_	_
2020	553/9332 (5.93)	175/3448 (5.08)	312/6942 (4.49)	_	_
Difference, 2020 vs 2017–2019	-0.28% (-0.86% to 0.29%)	-0.77% (-1.66% to 0.12%)	-1.07% (-1.67% to -0.47%)	-0.49% (-1.12% to 0.17%)	-0.79% (-1.67% to 0.10%)

Cl. confidence interval.

Caniglia et al. Coronavirus disease 2019 lockdown and adverse birth outcomes in Botswana. Am J Obstet Gynecol 2021.

^a Calculated as the difference between the change in each outcome from the pre-lockdown periods in 2020 and the change in each outcome during the same two calendar periods in 2017—2019; ^b Calculated as the difference between the change in each outcome from the pre-lockdown periods in 2020 and the change in each outcome during the same two calendar periods in 2017—2019.